

The little things... we've built an entire company on getting them right.

At Mid-America, we believe that true beauty lies in the details. It's why we're so passionate about providing the best siding accessories in the business. And why we've designed them to be both durable and stunning. Because for us, a great home exterior starts with the finishing touches.

Through our versatile "system" approach, color coordination, and wide range of sizes and styles, we make it easy to find the perfect details to match and accentuate any home. And since many are designed to mount directly onto any new or existing siding, they're as easy on contractors as they are on the eyes.

For all these reasons, we've long been recognized as the leading manufacturer of siding accessories. And why we create products that result in striking first impressions.

On the cover: Raised Panel Shutters, Black (002) 9" Flat Panel Window Headers with Keystones, White (001)

















The choice is yours.

Nothing brings a home's exterior to life like gorgeous shutters. They not only complement a home's windows, they also provide another dimension of beauty and vibrancy. That's why we offer two shutter categories to choose from.

Standard shutters come in all the most popular sizes and colors, making it easy to find a shutter that matches the needs of almost any project. But don't worry. If a project requires a more personalized look, there's also our specialty shutters. They allow for customized styles, widths and lengths, making them perfect for those projects that need that special touch.

A range of colors for one gorgeous home.

Shutters and siding are the most visible parts of any home exterior. Which makes finding the perfect color combination for the two so pivotal.

It's why at Mid-America, we offer an industry-leading color palette. Our shutters come in a variety of SolidThru[™] colors, making it easy to complement any home's siding. We also offer a paintable version for your custom colors.



Actual colors may vary from printed representations.



Specialty Louver-Panel Combination Shutters, Black (002) • 6" Flat Panel Window Headers, White (001)



Louver Shutters with Quarter Round Archtops, Black (002)



Specialty Louver-Panel Combination Shutters, Forest Green (028)



Standard Raised Panel Shutters, Black (002) • 6" Flat Panel Window Header, White (001) Flat Panel Door Surround with 6" Window Header, White (001) • Triangle Gable Vent, White (001)



Board-N-Batten 3-Board Spaced Shutter Wineberry (078) • 6" Window Headers, White (001) • Rectangle Gable Vent, White (001)

Louver Shutters

With crisp angles and lines, these shutters provide a timeless look which perfectly complements both historically-inspired and contemporary architecture.



Louver Shutters, Wicker (023)

Standard

Available in 16 colors: 001, 002, 004, 008, 009, 010, 018, 023, 027, 028, 036, 078, 117, 122, 166, 167, and paintable (030).

Packaged with Shutter-Loks® and screws.

Lengths and widths are nominal.



Width

	12"	14-1/2"
Length	Item#	Item#
25"	M 00 01 1225 ***	M 00 01 1425 ***
31"	M 00 01 1231 ***	M 00 01 1431 ***
36"	M 00 01 1236 ***	M 00 01 1436 ***
39"	M 00 01 1239 ***	M 00 01 1439 ***
43"	M 00 01 1243 ***	M 00 01 1443 ***
48"	M 00 01 1248 ***	M 00 01 1448 ***
52"	M 00 01 1252 ***	M 00 01 1452 ***
55"	M 00 01 1255 ***	M 00 01 1455 ***
60"	M 00 01 1260 ***	M 00 01 1460 ***
64"	M 00 01 1264 ***	M 00 01 1464 ***
67"	M 00 01 1267 ***	M 00 01 1467 ***
72"	M 00 01 1272 ***	M 00 01 1472 ***
75"	M 00 01 1275 ***	M 00 01 1475 ***
80"	M 00 01 1280 ***	M 00 01 1480 ***

^{***} Indicates color numbers.



Louver Shutters, Black (002) • 6" Flat Panel Window Headers with Keystone, White (001)

Specialty

16 Colors: 001, 002, 004, 008, 009, 010, 018, 023, 027, 028, 036, 078,

117, 122, 166, 167, and paintable (030).

Widths: 9-1/4", 12", 14-1/2", 16-1/2", 18" (widths are nominal)

1/2" increments (lengths are nominal) Lengths:

L1 – L6 18" to 144" / LP1, LP2 – 22" to 110"

Specialty shutters receive a 12 pack of Shutter-Loks®.

Specialty Shutters are non-returnable.



Cathedral Top Center Mullion




Straight Top

Center Mullion



Offset Mullion





Offset Mullion







L6 Straight Top All Louver



LP1 Louver/Panel Cathedral Top



Louver/Panel

Straight Top

Raised Panel Shutters

With detailed depth and simple elegance, these shutters offer a handsome look that adds warmth to a range of home styles.




Raised Panel Shutters, Wineberry (078) • Round Gable Vent, White (001)

Standard

Available in 16 colors: 001, 002, 004, 008, 009, 010, 018, 023, 027, 028, 036, 078, 117, 122, 166, 167, and paintable (030).

Packaged with Shutter-Loks® and screws.

Lengths and widths are nominal.




Width

	12"	14-3/4"
Length	Item#	ltem #
31"	M 00 02 1231 ***	M 00 02 1431 ***
35"	M 00 02 1235 ***	M 00 02 1435 ***
39"	M 00 02 1239 ***	M 00 02 1439 ***
43"	M 00 02 1243 ***	M 00 02 1443 ***
47"	M 00 02 1247 ***	M 00 02 1447 ***
51"	M 00 02 1251 ***	M 00 02 1451 ***
55"	M 00 02 1255 ***	M 00 02 1455 ***
59"	M 00 02 1259 ***	M 00 02 1459 ***
63"	M 00 02 1263 ***	M 00 02 1463 ***
67"	M 00 02 1267 ***	M 00 02 1467 ***
67"	M 00 02 6712 *** cottage style	M 00 02 6714 *** cottage style
71"	M 00 02 1271 ***	M 00 02 1471 ***
75"	M 00 02 1275 ***	M 00 02 1475 ***
80"	M 00 02 1280 ***	M 00 02 1480 ***

^{***} Indicates color numbers.





Raised Panel Shutters, Forest Green (028) • 6" Flat Panel Window Headers, White (001)

Specialty

16 Colors: 001, 002, 004, 008, 009, 010, 018, 023, 027, 028, 036, 078,

117, 122, 166, 167, and paintable (030).

Widths: 9-1/4", 12", 14-1/2", 16-1/2", 18" (widths are nominal)

Lengths: 1/2" increments (lengths are nominal) Maximum length of one

panel section is 50" without top, center, or bottom.

P1- 18"-55" / P2, P3 - 22"-110"

P4, P5, P6 - 33"-144" / LP1, LP2-22" to 110"

Specialty shutters receive a 12 pack of Shutter-Loks®.

Specialty Shutters are non-returnable.



One Panel 2 Panels Equal



*Measurement from top of shutter to top of mullion necessary. 6" minimum panel length. (not including top, bottom or center rails).



Equal

3 Panels Small Center



Small Top

6" minimum

panel length.

(not including

top, bottom or

center rails).





Board-N-BattenShutters

With rich, Old-World character, these shutters are extremely versatile, providing a traditional, colorful accent that complements a range of architectural styles and exterior materials.



2-Board and 3-Board Spaced Board-N-Batten Shutters, Wineberry (078)

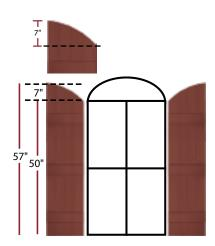
Standard

Available in 16 colors: 001, 002, 004, 008, 009, 010, 018, 023, 027, 028, 036, 078, 117, 122, 166, 167, and paintable (030).

Shutters under 55" in length will have 2 cross battens. Shutters 55" and over will have 3 cross battens. Lengths and widths are nominal.

Packaged with Shutter-Loks® and screws.

When ordering 4-Board Joined with Arch Top shutters add 7" to the window opening height to determine total shutter height. For example: 50" high window opening + 7" arch = 57" shutter.





Length	12", 3-Board Spaced	14", 4-Board Joined
	Item #	Item #
31"	M 00 03 1231***	M 00 03 1431***
35"	M 00 03 1235***	M 00 03 1435*** ‡
39"	M 00 03 1239***	M 00 03 1439*** ‡
43"	M 00 03 1243***	M 00 03 1443***
47"	M 00 03 1247***	M 00 03 1447*** ‡
51"	M 00 03 1251***	M 00 03 1451*** ‡
55"	M 00 03 1255***	M 00 03 1455*** ‡
59"	M 00 03 1259*** ‡	M 00 03 1459*** ‡
63"	M 00 03 1263***	M 00 03 1463*** ‡
67"	M 00 03 1267***	M 00 03 1467*** ‡
71"	M 00 03 1271***	M 00 03 1471*** ‡
75"	M 00 03 1275***	M 00 03 1475***
80"	M 00 03 1280***	M 00 03 1480***

^{***} Indicates color numbers



Total length includes arch top

4-Board Jo	ined w/Arch Top
	Item #
14" x 45"	M 00 33 1445***
14" x 49"	M 00 33 1449***
14" x 53"	M 00 33 1453***
14" x 57"	M 00 33 1457***
14" x 61"	M 00 33 1461***
14" x 65"	M 00 33 1465***
14" x 69"	M 00 33 1469***
14" x 73"	M 00 33 1473***
14" x 77"	M 00 33 1477***
14" x 81"	M 00 33 1481***
14" x 85"	M 00 33 1485***
14" x 89"	M 00 33 1489***
14" x 94"	M 00 33 1494***

^{# 1-}piece molded shutter





4-Board Joined Arch Top and 2-Board Spaced Board-N-Batten Shutters, Black (002)

Specialty

16 Colors: 001, 002, 004, 008, 009, 010, 018, 023, 027, 028, 036, 078, 117, 122, 166, 167, and paintable (030).

Lengths: 18" to 144" in 1/2" increments. Lengths are nominal. Shutters under 55" in length will have two cross battens. Shutters 55" and over will have three cross battens.

Style J4-A is only available in lengths from 45" to 94" (in 1/2" increments)

Packaged with 12 screws.

Specialty Shutters are non-returnable.











Shutter Accessories

Shutter Tops

16 Colors 001, 002, 004, 008, 009, 010, 018, 023, 027, 028, 036, 078, 117, 122, 166, 167 and paintable (030).

Packaged With clips and Shutter-Loks*.



Quarter Round Arch Top Raised Panel



Quarter Round Arch Top Solid



Quarter Round Arch Top Open Louver



6" Elliptical Arch Top



Transom Top Add-On

Product	Size	Item #	Packaged	Use With
Quarter Round Arch Top	14-3/4" Raised Panel	M 00 97 0003 ***	Boxed pair with clips.	14-3/4" Standard Raised Panel Shutter only
Quarter Round Arch Top	12" Raised Panel	M 00 97 1200 ***	Boxed pair with clips.	12" Standard Raised Panel Shutter only
Quarter Round Arch Top	14-1/2" Solid	M 00 97 0004 ***	Boxed pair with clips.	14-1/2" Standard Louver Shutter only
Quarter Round Arch Top	14-1/2" x 17" Louver	M 00 97 0002 ***	Boxed pair with clips.	14-1/2" Standard Louver Shutter only
6" Elliptical	14-3/4" x 6"	M 00 97 0601 ***	Boxed pair with clips.	14-3/4" Standard Raised Panel Shutter only
Transom Top	14-3/4" x 11-3/4"	M 00 97 1411 ***	Boxed pair with clips.	14-3/4" Standard Raised Panel Shutter only
Transom Top	12" x 12"	M 00 97 1211 ***	Boxed pair with clips.	12" Standard Raised Panel Shutter only

Shutter Accessories















Shutter-Lok®

Decorative Hinge and S-Hook

3" Painted Screws

ıtter Clip

Ferrule

Product	Packaged	ltem #	Color
Shutter-Lok®	12 per bag	M 00 97 3012 ***	Shutter Colors & paintable (030)
Shutter-Lok®	10 pack (12 pack bags)	M 00 97 5010 ***	Shutter Colors & paintable (030)
Shutter-Lok®	50 pack (12 pack bags)	M 00 97 5050 ***	Shutter Colors & paintable (030)
Shutter-Lok® (Bulk)	1000 loose	M 00 97 3001 ***	Shutter Colors & paintable (030)
Decorative Hinge & S-Hook	4 Hinges, 2 Hooks/bag, 6 Bags/box	MM 00 97 0642 002	Black
3" Painted Screws	12 per bag	M 00 97 2012 ***	Shutter Colors & paintable (030)
3" Painted Screws (Bulk)	1000 loose pieces	M 00 61 1000 ***	Shutter Colors & paintable (030)
Shutter Clips ‡	12 per bag	M 00 61 2000 000	N/A
Ferrule	1 piece	M 00 97 3021 000	N/A
Ferrule	100 per box	MM 00 97 3022 000	N/A

^{***} Indicates color numbers.

[‡]Not for use with Specialty Panel or Specialty Louver Shutters.



The finishing touches.

Mounting blocks and utility vents serve a specific, utilitarian purpose. But that doesn't mean they can't have elegance and design. With a wide variety of selections and colors to choose from, our blocks and vents match most manufacturers' siding colors, while also concealing cut edges for that finished look.



Sturdi/Mount.

Designed To Blend In. Built For Toughness.

SturdiMount Mount Blocks are designed to provide a strong, smooth mounting surface that complements uneven exterior finishes such as lap siding, brick, stone or stucco. It's a detail that is often overlooked that provides easy installation of light fixtures, vents, plugs, and more. SturdiMount blocks provide a finished look that complements a wide range of exterior materials. The ABS flange is designed to keep water at bay. Made of cellular PVC to provide a lifetime of low-maintenance durability. Available in Trim White.

A strong choice for a beautiful finish.

- Pre-flashed and pre-assembled for protection against water damage.
- The mounting surface is manufactured of cellular PVC.
- Nail fin for incorporation into water-resistive barriers.
- Incorporated head flashing saves time.
- Does not split, crack, warp, or twist, will not chalk or fade.
- Does not experience moisture cycling so paint holds up better than on wood.

Jobs Finished Using Sturdimount







Jobsite Fabrications If you're installing a premium hard board siding, the use of SturdiMount will ensure you don't end up like these homeowners.







THIS PRODUCT CAN BE PAINTED. For best results, use a 100% acrylic paint or paint that is formulated to bond to plastic and PVC. Always follow the paint manufacturer's instructions for surface preparation and priming.

SturdiMount®

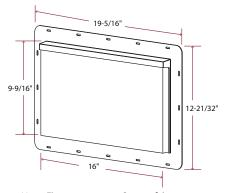


SPLIT MOUNT	ltem#
5 per box	M SMS68 TW
RECEPTACLE MOUNT	
5 per box	M SMR68 TW
UNIVERSAL MOUNT	
5 per box	M SMU811 TW4
3-5/8" cut-out, Trim White (TW)	M SMU3811P4
OVERSIZED MOUNT	
5 per box	M SMO815 TW
UL® RECEPTACLE MOUNT	
5 per box	M SMRUL68TW
HORIZONTAL	
5 per box	M SMH916TW
BLANK RECEPTACLE MOUNT	
5 per box	M SMR68BTW
BLANK UNIVERSAL MOUNT	
5 per box	M SMU811BTW4
BLANK OVERSIZED MOUNT	
5 per box	M SM0815BTW

Horizontal

Ideal for furnace/HVAC applications and house address plaques (numbers/letters not included).



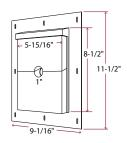


Note: Flange is pre-cut. On-site fabrication is necessary to accommodate penetration opening(s).

Split Mount

For spigots, gas lines, and door bells.

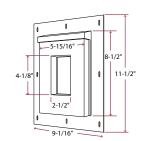




Receptacle Mount

For electrical boxes.

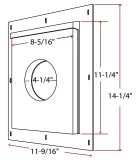




Universal Mount

For standard lights and dryer vents.



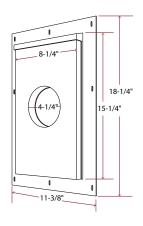


Oversized Mount

For coach lights.



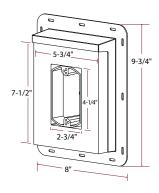




UL® Mount

For standard lights and electrical boxes. Available in Trim White only. Supports up to 10 lb. fixture. With UL Listed 18 cu. in. outlet box.





Blank Mounts

Uncut Universal, Receptacle and Oversized profiles are available for on-site customization.

Flange is pre-cut



Standard Mount Blocks



ORIGINAL MOUNT MASTER®	ltem #
10 per box – Scalloped	M 00 03 0101 ***
1 - 9 pcs – Scalloped	M 00 03 1101 ***
10 per box – Square	M 00 03 0102 ***
1 - 9 pcs – Square	M 00 03 1102 ***
RECESSED JUMBO	
10 per box	M 00 03 2201 ***
1 - 9 pcs	M 00 03 2211 ***
RECESSED MINI	
10 per box	M 00 03 0201 ***
1 - 9 pcs	M 00 03 1201 ***
LARGE RECESSED MOUNT	
5 per box	M 00 03 2401 ***
1 - 4 pcs	M 00 03 2411 ***
RECESSED SQUARE	
10 per box	M 00 03 0202 ***
1 - 9 pcs	M 00 03 1202 ***
JUMBO MOUNT	
10 per box	M 00 03 2701 ***
1 - 9 pcs	M 00 03 2101 ***
SUPER JUMBO MOUNT	
4 per box – White (001) & Paintable (030)	M 00 03 2811 ***
1 - 3 pcs – White (001) & Paintable (030)	M 00 03 1811 ***
1 per box – Colors	M 00 03 2801 ***
SLIM LINE	
10 per box	M 00 03 0103 ***
1 - 9 pcs	M 00 03 1103 ***
*** 1	

^{***} Indicates color numbers.

Additional charges may apply for less than full-box quantities.

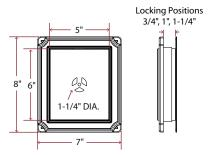
Original Mount Master®





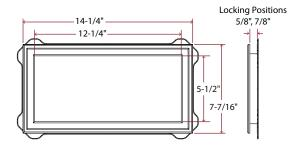






Recessed Jumbo







Large Recessed

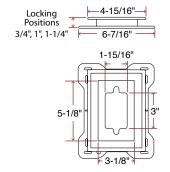
Recessed Square

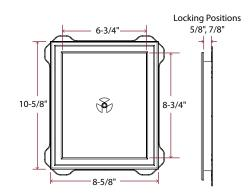


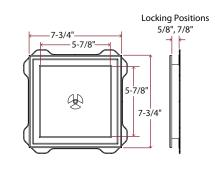












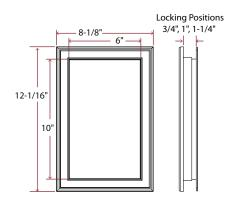
Jumbo

Super Jumbo

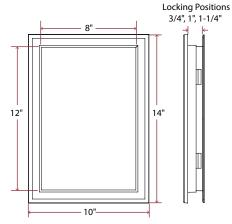
Slim Line



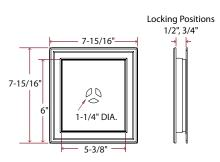












Standard Mount Blocks



SURFACE MASTER® – DUTCH LAP SIDING	Item #
10 per box	M 00 03 0502 ***
1 - 9 pcs	M 00 03 1502 ***
SURFACE MASTER® – TRIPLE 3" SIDING	
10 per box	M 00 03 0503 ***
1 - 9 pcs	M 00 03 1503 ***
SURFACE MASTER® – 4"-10" SIDING	
10 per box	M 00 03 0504 ***
1 - 9 pcs	M 00 03 1504 ***
SPLIT BLOCK MINI	
10 per box	M 00 03 0401 ***
1 - 9 pcs	M 00 03 1401 ***
MINI MOUNT PRE-CUT	
10 per box	M 00 03 0403 ***
1 - 9 pcs	M 00 03 1403 ***
MINI	
10 per box	M 00 03 0402 ***
1 - 9 pcs	M 00 03 1402 ***
METER BLOCK	
6 per box – White (001) & Paintable (030)	M 00 03 0930 ***
1 - 5 pcs – White (001) & Paintable (030)	M 00 03 0931 ***
1 per box – Colors	M 00 03 0901 ***
JUMBO METER BLOCK	
4 per box – White (001) & Paintable (030)	M 00 03 2930 ***
1 - 3 pcs – White (001) & Paintable (030)	M 00 03 2931 ***
1 per box – Colors	M 00 03 2901 ***

^{***} Indicates color numbers.

Additional charges may apply for less than full-box quantities.

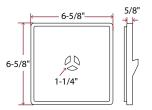
Surface Master® - Dutch Lap

Surface Master® - Triple 3"

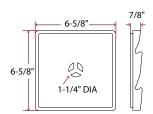
Surface Master® - 4"-10"







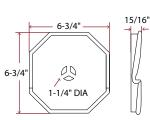


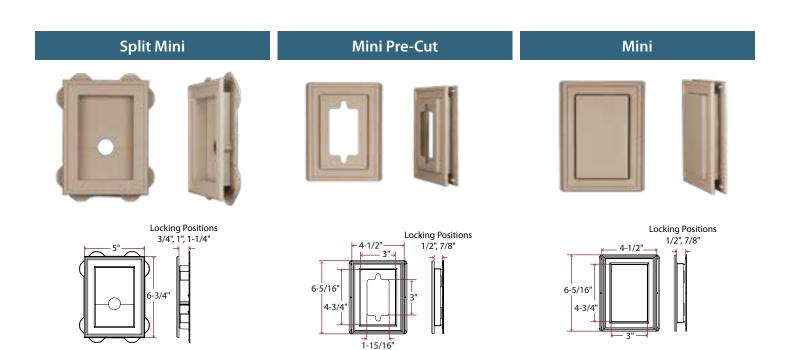








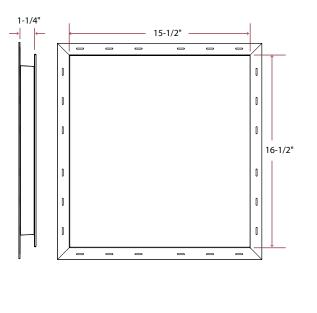


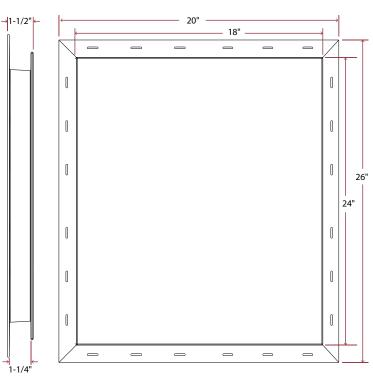


Meter Block Jumbo Meter Block









Standard Utility Vents



MASTER® EXHAUST VENT	Item #
4 per box – Scalloped	M 00 03 0801 ***
1 - 3 pcs – Scalloped	M 00 03 1801 ***
4 per box – Square	M 00 03 0802 ***
1 - 3 pcs – Square	M 00 03 1802 ***
Small Animal Guard	M 00 98 0606 ***
MASTER® INTAKE / EXHAUST VEN	Т
1 per box	M 00 03 0807 ***
OUNDATIONMASTER™ KIT – MOLDED SCREEN	
10 per box	M 00 03 6400 ***
1 - 9 pcs	M 00 03 6410 ***
FOUNDATIONMASTER™ KIT – GALVANIZED WIRE SCREEN	
10 per box	M 00 03 6409 ***
1 - 9 pcs	M 00 03 6419 ***

^{***} Indicates color numbers.

Additional charges may apply for less than full-box quantities.

Master® Exhaust Vent

12 sq. in. net free ventilation area



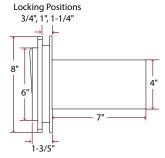






Optional Small Animal Guard. Use in place of the trim ring. Not for dryer vent.





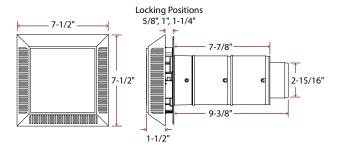
Master® Intake/Exhaust Vent

Full fiberglass screen. (Not for use as a dryer or furnace vent.)
Adjustable vent tube adjusts from 1½" to 8"
and reduces from 4" to 3".

12 sq. in. net free ventilation area.







FoundationMaster® Kit

MOLDED SCREEN

1/4" molded-in screen for insect protection.
50 sq. in. net free ventilation area.
Includes optional fixed louver.
For new construction or remodeling applications.




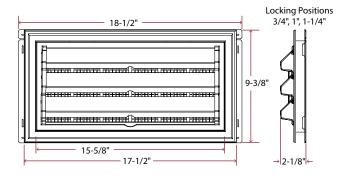


GALVANIZED WIRE SCREEN

1/4" kit with galvanized wire screen for insect protection.
50 sq. in. net free ventilation area.
Includes optional fixed louver.
For new construction or remodeling applications.







Standard Utility Vents



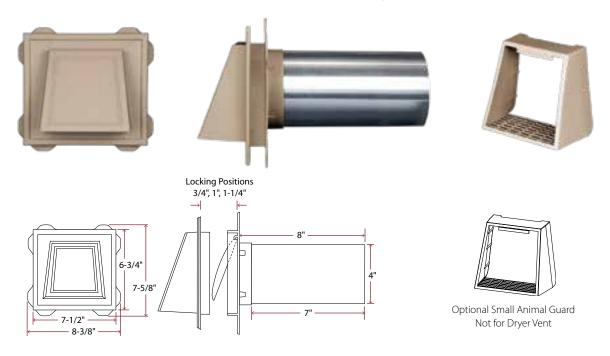
4" HOODED VENT	Item #
4 per box – White (001) & Paintable (030)	M 00 03 0804 ***
1 - 3 pcs – White (001) & Paintable (030)	M 00 03 1804 ***
1 - 3 pcs – Colors	M 00 03 0805 ***
Wire Screen	M 00 98 0886 000
Small Animal Guard	M 00 98 0605 ***
6" HOODED VENT	
1 per box	M 00 03 0806 ***
8" HOODED VENT	
1 per box	M 00 03 0808 ***
	·

^{***} Indicates color numbers.

Additional charges may apply for less than full-box quantities.

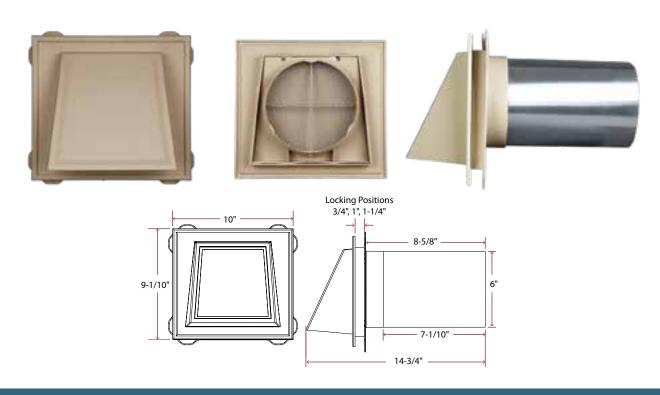
4" Hooded Vent

12 sq. in. net free ventilation area. Includes: 7" long aluminum tube, concealed exhaust flap. Wire screen sold separately.



6" Hooded Vent

Includes: 7" long aluminum tube, wire screen, concealed exhaust flap. 25 sq. in. net free ventilation area.



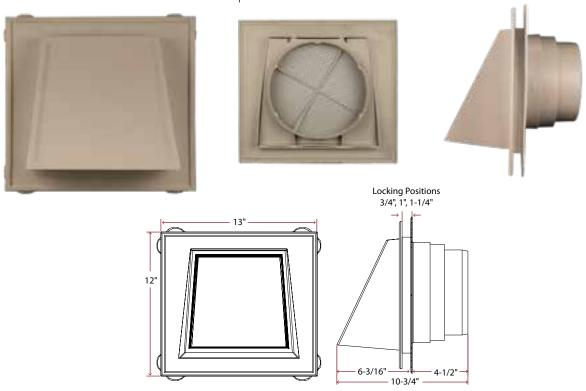
8" Hooded Vent

Meets the increased air flow requirements of newer high efficiency HVAC Systems.

Includes: Adapter, concealed exhaust flap, wire screen.

Can be installed with an 8" or 7" diameter tube (not included). Adapter for 7" diameter tube is included.

48 sq. in. net free ventilation area.



Water Management Blocks



MOUNT MASTER® - WM	ltem #
10 per box	M 00 03 7101***
1 - 9 pcs	M 00 03 7111***
JUMBO - WM	
10 per box	M 00 03 7701***
1 - 9 pcs	M 00 03 7711***
4" HOODED VENT - WM	
4 per box – White (001) & Paintable (030)	M 00 03 7804***
1 - 3 pcs – White (001) & Paintable (030)	M 00 03 7814***
1 per box - Colors	M 00 03 7805***
Small Animal Guard	M 00 98 0707 ***
Wire Screen	M 00 98 0876 000
SPLIT BLOCK - WM	
10 per box	M 00 03 7401***
1 - 9 pcs	M 00 03 7411***
HORIZONTAL RECESSED MOUNT - WM	
10 per box	M 00 03 7201***
1 - 9 pcs	M 00 03 7211***

^{***} Indicates color numbers.

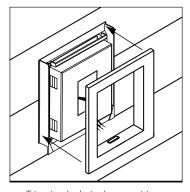
Additional charges may apply for less than full-box quantities.

Our water management blocks are

designed with channels to divert water to the front face of siding, offering premier protection against damaging moisture. And with multiple locking positions, they're able to accommodate a variety of sidings.

- Available in all Mid-America colors and a paintable option.
- Small Animal Guard available in 001, 002, 023, 030
- Color molded through to prevent fading and cracking.

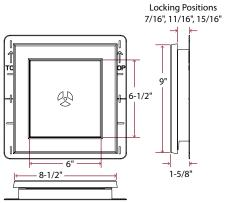
Water is diverted to the front face of the siding through the water management channel.



Trim ring locks in three positions: 7/16", 11/16", and 15/16".

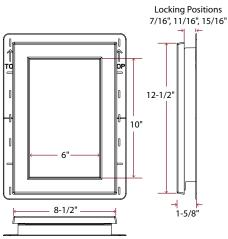
Mount Master® - WM





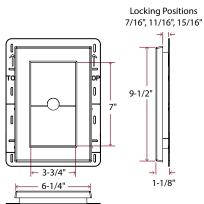
Jumbo - WM





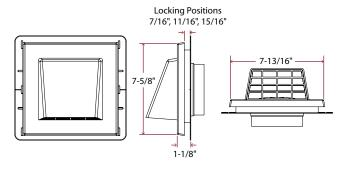
Split Block - WM





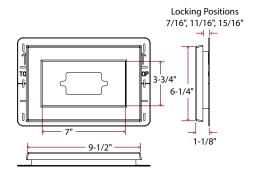
4" Hooded Vent - WM





Horizontal Recessed - WM





Blocks and Vents for Insulated Siding



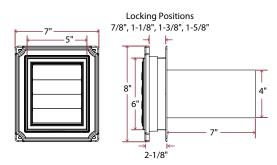
Sometimes, a standard mounting block just won't cut it. That's where our insulated siding blocks come in. Designed with extra depth in mind, this is where to turn when you're adding extra insulation to your siding.

Master®Exhaust Scalloped

Exhaust flaps stay closed when not in use. Includes 7" long aluminum tube (4" dia.). 12 sq. in. net free ventilation area







MASTER® EXHAUST VENT SCALLOPED – INSULATED SIDING	Item#		
4 per box	M 0003 5801 ***		
1 - 3 pcs	M 0003 5811 ***		
ORIGINAL MOUNT MASTER® SCALLOPED – INSULATED SIDING			
10 per box	M 0003 5101 ***		
1 - 9 pcs	M 0003 5111 ***		
SPLIT BLOCK – INSULATED SIDING			
10 per box	M 0003 5401 ***		
1 - 9 pcs	M 0003 5411 ***		
4" HOODED VENT – INSULATED SIDI	NG		
4 per box – White (001) & Paintable (030)	M 0003 5804 ***		
1 - 3 pcs – White (001) & Paintable (030)	M 0003 5814 ***		
1 - 3 pcs – Colors	M 0003 5805 ***		
Wire Screen	M 00980886000		
IUMBO MOUNT – INSULATED SIDIN	G		
10 per box	M 0003 5701 ***		
1 - 9 pcs	M 0003 5711 ***		
6" HOODED VENT – INSULATED SIDI	NG		
1 per box – Colors	M 0003 6806 ***		

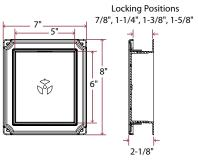
^{***} Indicates color numbers.

Additional charges may apply for less than full-box quantities.

Original Mount Master® Scalloped



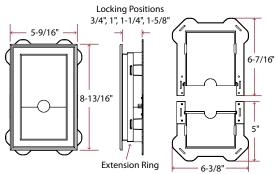




Split Block

Ring and block split apart. Fits around existing pipes and wires.

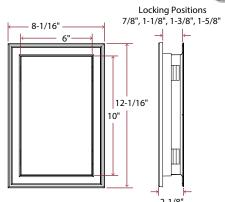




Jumbo Mount

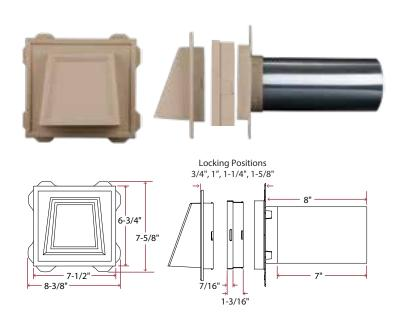
For coach lamps.





4" Hooded Vent

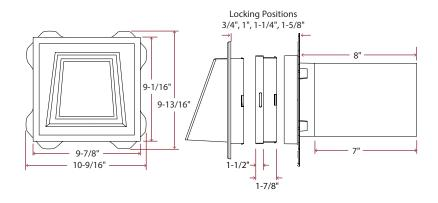
Concealed exhaust flap.
Includes 7" long aluminum tube.
Wire screen not included.
4" Vent - 12 sq. in. net free ventilation area



6" Hooded Vent

Concealed exhaust flap. Wire screen included. Includes 7" long aluminum tube. 6" Vent - 25 sq. in. net free ventilation area.





UL® Listed Electrical Mount Blocks







Electrical wires can be ugly. And dangerous. These blocks allow for an electrical connection to be made over the top of the house wrap for a clean look. Supports fixtures weighing up to 20 lbs.

ELECTRICAL BLOCK	ltem #
10 per box – White (001) & Paintable (030)	M 0003 1001 ***
1 - 9 pcs – White (001) & Paintable (030)	M 0003 1110 ***
2 per box – Colors	M 0003 1002 ***
1 - 2 pcs – Colors	M 0003 1110 ***

JUMBO ELECTRICAL BLOCK – OFFSET				
10 per box – White (001) & Paintable (030)	M 0003 2010 ***			
1 - 9 pcs – White (001) & Paintable (030)	M 0003 2110 ***			
2 per box – Colors	M 0003 2002 ***			
1 - 2 pcs – Colors	M 0003 2110 ***			

JUMBO ELECTRICAL BLOCK – CENTERED					
10 per box – White (001) & Paintable (030)	M 00 03 2011 ***				
1 - 9 pcs – White (001) & Paintable (030)	M 00 03 2111 ***				
2 per box – Colors	M 0003 2022 ***				
1 - 2 pcs – Colors	M 0003 2111 ***				

SUPER JUMBO ELECTRICAL BLOCK	
4 per box – White (001) & Paintable (030)	M 0003 3011 ***
1 - 3 pcs – White (001) & Paintable (030)	M 0003 3111 ***
1 per box – Colors	M 0003 3001 ***

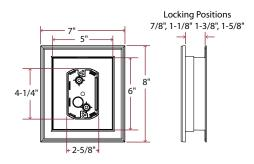
^{***} Indicates color numbers.

Additional charges may apply for less than full-box quantities.

Electrical Block

With UL Listed 18 cu. in. outlet box.



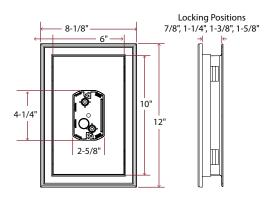


Jumbo Centered

For larger coach lamps and smaller electrical and water meters With UL Listed 18 cu. in. outlet box.



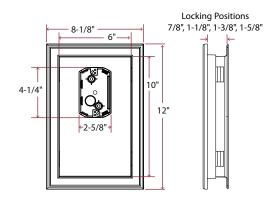




Jumbo Offset

With UL Listed 18 cu. in. outlet box.



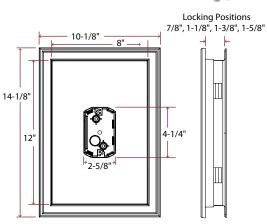



Super Jumbo

For larger coach lamps and smaller electrical and water meters.









Triangle Gable Vent, White (001) • Raised Panel Shutters, Burgundy Red (027) • 6" Flat Panel Window Header with Keystone, White (001) • Door Surround with 6" Window Header, White (001)

Distinction in the Details

Windows and doors may get all the attention. But it's our dentil trim, window headers, and door surrounds that truly draw the eye in, providing a depth and visual interest that give any home that finished look.

Dentil Trim

- Available in white (001) paintable (030).
- No minimum required on corners or end caps.
- Packaged (8) 4 foot pieces per box.
- Installs easily and ensures a perfect custom fit.



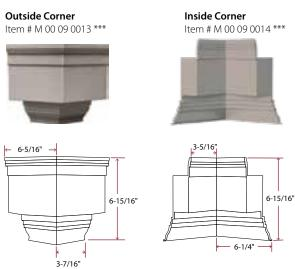
Square Tooth Dentil Trim Item # M 00 09 0010 ***





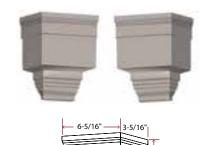
Corner Blocks

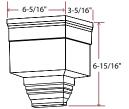
Corner with hardware sold separately.



End Cap Kit

One left and one right corner plus hardware. Item # M 00 09 0012 ***





6" Window Headers



6" Flat Panel Window Headers, White (001) • Door Surround, White (001) • Raised Panel Shutters, Bordeaux (167)



6" Standard Headers


	ltem#	Top Width	Bottom Width	Top Depth	Bottom Depth	Height
33-5/8" Flat Panel	M 00 82 0633 ***	36-1/2"	33-5/8"	2-11/16"	1-1/4"	6"
33-5/8" Classic Dentil	M 00 81 0633 ***	36-1/2"	33-5/8"	2-11/16"	1-1/4"	6"
33-5/8" J-Channel Back Plate	M 00 83 0633 ***					
37-5/8" Flat Panel	M 00 82 0637 ***	40-1/2"	37-5/8"	2-11/16"	1-1/4"	6"
37-5/8" Classic Dentil	M 00 81 0637 ***	40-1/2"	37-5/8"	2-11/16"	1-1/4"	6"
37-5/8" J-Channel Back Plate	M 00 83 0637 ***					
43-5/8" Flat Panel	M 00 82 0643 ***	46-1/2"	43-5/8"	2-11/16"	1-1/4"	6"
43-5/8" Classic Dentil	M 00 81 0643 ***	46-1/2"	43-5/8"	2-11/16"	1-1/4"	6"
43-5/8" J-Channel Back Plate	M 00 83 0643 ***					
65-5/8" Flat Panel	M 00 82 0665 ***	68-1/2"	65-5/8"	2-11/16"	1-1/4"	6"
65-5/8" Classic Dentil	M 00 81 0665 ***	68-1/2"	65-5/8"	2-11/16"	1-1/4"	6"
65-5/8" J-Channel Back Plate	M 00 83 0665 ***					
73-5/8" Flat Panel	M 00 82 0673 ***	76-1/2"	73-5/8"	2-11/16"	1-1/4"	6"
73-5/8" Classic Dentil	M 00 81 0673 ***	76-1/2"	73-5/8"	2-11/16"	1-1/4"	6"
73-5/8" J-Channel Back Plate	M 00 83 0673 ***					

^{***} Indicates color numbers.

6" Specialty Headers Specialty Headers are non-returnable.

Cut at the ends with End Caps welded in place

- Keystones included for optional installation
- 6" Flat Panel or 6" Classic Dentil
- Available in 1/4" increments from 24" 73"



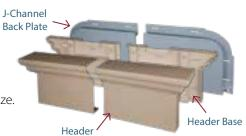
Cut in center (shipped unassembled, may ship in separate cartons)

- Requires use of Keystone which is included
- 6" Flat Panel or 6" Classic Dentil, cut in center
- Available in 1/4" increments from 24" 144"



J-Channel Back Plate for Headers and Pilasters

- Provides a flat mounting surface for headers and pilasters.
- Built-in J-Channel helps prevent water penetration.
- Can be ordered in all standard and specialty header sizes.
- Pilaster J-Channel Back Plate is 96" in length by 3/4" deep and can be cut to desired size.
- J-Channel Back Plate must be ordered separately.
- Note: J-Channel Back Plates available in white (001) and paintable (030) only.



9" Window Headers



^{9&}quot; Flat Panel Window Headers, White (001) • Raised Panel Shutters, Midnight Green (122)



9" Standard Headers

	ltem#	Top Width	Bottom Width	Top Depth	Bottom Depth	Height
33-5/8" Flat Panel	M 00 82 0933 ***	37-7/8"	33-5/8"	3-3/4"	1-5/8"	9"
33-5/8" J-Channel Back Plate	M 00 84 0933 ***					
37-5/8" Flat Panel	M 00 82 0937 ***	41-7/8"	37-5/8"	3-3/4"	1-5/8"	9"
37-5/8" J-Channel Back Plate	M 00 84 0937 ***					
43-5/8" Flat Panel	M 00 82 0943 ***	47-7/8"	43-5/8"	3-3/4"	1-5/8"	9"
43-5/8" J-Channel Back Plate	M 00 84 0943 ***					
65-5/8" Flat Panel	M 00 82 0965 ***	69-7/8"	65-5/8"	3-3/4"	1-5/8"	9"
65-5/8" J-Channel Back Plate	M 00 84 0965 ***					
73-5/8" Flat Panel	M 00 82 0973 ***	77-7/8"	73-5/8"	3-3/4"	1-5/8"	9"
73-5/8" Classic Dentil	M 00 81 0973 ***	77-7/8"	73-5/8"	3-3/4"	1-5/8"	9"
73-5/8" J-Channel Back Plate	M 00 84 0973 ***					
128" Flat Panel	M 00 82 9128 ***	132-1/4"	128"	3-3/4"	1-5/8"	9"
128" J-Channel Back Plate	M 00 84 9128 ***					

^{***} Indicates color numbers.

9" Specialty Headers Specialty Headers are non-returnable.

Cut at the ends with End Caps welded in place



- · Keystones included for optional installation
- 9" Flat Panel, welded-on End Caps
- Available in 1/4" increments from 24" 123"



- Keystones included for optional installation
- 9" Classic Dentil, welded-on End Caps
- Available in 1/4" increments from 24" 73"

Cut in center (shipped unassembled, may ship in separate cartons)



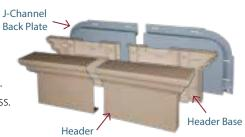
- Requires use of Keystone which is included
- 9" Flat Panel, cut in center
- Available in 1/4" increments from 24" 256"



- Requires use of Keystone which is included
- 9" Classic Dentil, cut in center
- Available in 1/4" increments from 24" 144"

J-Channel Back Plate for Headers and Pilasters

- Provides a flat mounting surface for headers and pilasters.
- Built-in J-channel helps prevent water penetration.
- Can be ordered in all standard and specialty header sizes.
- Pilaster J-Channel Back Plate is 96" in length by 3/4" deep and can be cut to desired size.
- J-Channel Back Plate provides a flat mounting surface for headers. Accepts 3/4" thickness.
- J-Channel Back Plate must be ordered separately.
- Note: J-Channel Back Plates available in white (001) and paintable (030) only.



Door Surrounds



*** Indicates color numbers.

Pilaster Kit used with 6" and 9" Headers, sold separately

Item # M 00 88 1111 ***

Kit includes 2 Pilasters with bases 2 bottom corners with bases 2 transition tops, 4 transition clips and mounting fasteners

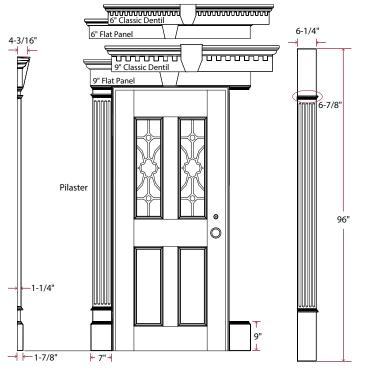
- 18 colors: 001, 002, 004, 008, 009, 010, 018, 023, 027, 028, 034, 036, 078, 117, 122, 123, 166, 167, and paintable (030). Ask about other colors that are available with a 25 unit minimum.
- Note: Headers with welded on End Caps require modification in the field to fit flush with the Pilaster.
- Pilaster dimensions: 96" x 6-7/8" x 1-7/8"
- Accommodates extra tall openings up to 8-1/2 feet.
- Includes mounting fasteners.
- Garage door surround with 6" Classic Dentil or Flat Panel header up to 144"
- Garage door surround with 9" Flat Panel header up to 256"

J-Channel Back Plate for Pilaster

Item # M 00 83 2696 ***

2 per box

• Note: Back Plates only available in white (001) and paintable (030).



Common Door Sizes:

- 32" Door = 51-1/2" Header
- 36" Door = 55-1/2" Header
- 10' Door = 139-1/2" Header
- 16' Door = 211-1/2" Header

These overall dimensions assume:

4" for brick mold, 14" for pilasters, and $1\mbox{-}1/2"$ for transition pieces



Door Surround with 9" Flat Panel Window Header and Keystone, White (001) • Raised Panel Shutters, Midnight Blue (166)







Gable Vents

From protection to performance to style, these vents have it all. The woodgrain finish and sharp distinctive features provide exquisite architectural detail, while their double baffle design provides added protection from the elements. And with the most styles, sizes and colors in the industry, it's no wonder they've become the industry benchmark.



Round



Half Round



Round Top



Octagon



Rectangle & Square



Oval



Designer with Keystone



Designer



Triangles



Keystone

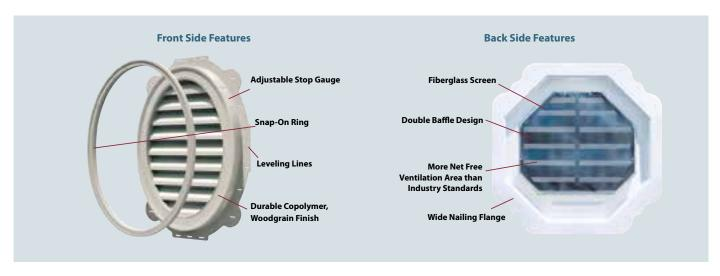
Standard Gable Vents

	ltem#	Outside Dimension (outside ring)	Depth	Net Free Vent. Area	Locking Positions	Can Use Keystone*	Color
ROUND TOP							
14" x 22"	M 0044 1422 ***	16"x 24"	2-3/16"	50 sq. in.	1/2", 3/4", 1", 1-1/4"	✓	A •
22" x 32"	M 0044 2232 ***	22"x 32"	2-3/16"	70 sq. in.	1/2", 3/4", 1", 1-1/4"	✓	A •
OVAL							
21" x 27"	M 0042 2127 ***	21"x 27"	2-3/16"	57 sq. in.	3/4", 1", 1-1/4", 1-1/2"	✓	A •
OCTAGON							
18"	M 0040 0018 ***	18" width	2"	26 sq. in.	3/4", 1", 1-1/4", 1-1/2"		
22" - Insulated	M 0040 0022 ***	22" width	2"	54 sq. in.	3/4", 1", 1-1/4", 1-1/2", 1-5/8"	✓	
27"	M 0040 0027 ***	27" width	2"	81 sq. in.	3/4", 1", 1-1/4", 1-1/2"	✓	A •
32"	M 0040 0032 ***	32" width	2"	110 sq. in.	3/4", 1", 1-1/4", 1-1/2"	✓	A •
ROUND							
18"	M 0041 0018 ***	18" diameter	2"	26 sq. in.	1/4", 1/2", 3/4", 1", 1-1/4"		
22" - Insulated	M 0041 0022 ***	22" diameter	2"	50 sq. in.	3/4", 1", 1-1/4", 1-1/2", 1-5/8"	✓	
36"	M 0041 0036 ***	36" diameter	2"	140 sq. in.	3/4", 1", 1-1/4", 1-1/2"	✓	A •
HALF ROUND							
34" x 22"	M 0043 2234 ***	22-1/8" x 34-1/4"	2-1/8"	100 sq. in.	3/4", 1", 1-1/4", 1-1/2"	✓	
RECTANGLE / SQUAF	RE						
18" x 24" Classic Style	M 0045 2401 ***	20-1/4"x 26-1/4"	2-3/16"	63 sq. in.	1/2", 3/4", 1", 1-1/4"	✓	A •
Insulated:							
12" x 12"	M 0046 1212 ***	14-1/4"x 14-1/4"	1-3/4"	38 sq. in.	1/2", 3/4", 1", 1-1/4", 1-5/8"		
12" x 12" - White 5-pack	M 0046 1205 001	14-1/4"x 14-1/4"	1-3/4"	38 sq. in.	1/2", 3/4", 1", 1-1/4", 1-5/8"		
12" x 18"	M 0045 1218 ***	14"x 20"			1/2", 3/4", 1", 1-1/4", 1-5/8"		
12" x 18" - White 5-pack	M 0045 1805 001	14"x 20"	1-3/4"	36 sq. in.	1/2", 3/4", 1", 1-1/4", 1-5/8"		
18" x 24"	M 0045 1824 ***	20-1/4"x 26"	1-3/4"	140 sq. in.	1/2", 3/4", 1", 1-1/4", 1-5/8"		
18" x 24" - White 5-pack	M 0045 2405 001	20-1/4"x 26"	1-3/4"	140 sq. in.	1/2", 3/4", 1", 1-1/4", 1-5/8"		
20" x 30"	M 0045 2430 ***	22-5/8"x 32-5/8"	1-3/4"	298 sq. in.	3/4", 1-1/4", 1-5/8"		A •
Designer Series							
30" Designer Round with Keystones	M 0041 0030 ***	30" diameter	2-1/8"	50 sq. in.	1/4", 1/2", 3/4", 1", 1-1/4"		A
28" Designer Round without Keystones	M 0041 0028 ***	28-1/4" diameter	2-1/8"	50 sq. in.	3/4", 1", 1-1/4", 1-1/2"		A

^{***} Indicates color numbers.

Modifications need to be made in the field for a keystone to fit except for: 22" Octagon, 22" Round, 22" x 34" Half Round vents.

■ Full Color Offering No Minimum ▲ 24 Stock Colors + Paintable ● 25 Piece Minimum Full Color Offering



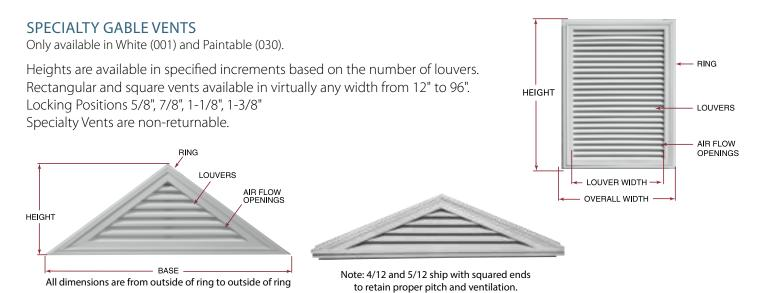
^{*} Keystone Item # M 00 40 0000 ***

Specialty Gable Vents

Only available in White (001) and Paintable (030).

Triangle	ltem#	Pitch	Outside Dimension (outside ring)	Depth	Net Free Vent. Area	Locking Positions
Triangle – 14-1/2" x 74"	M 0047 0404 ***	4/12	14-1/2" x 74"	2-1/8"	56	5/8", 7/8", 1-1/8", 1-3/8"
Triangle – 17" x 70-1/2"	M 0047 0505 ***	5/12	16-7/8" x 70-1/2"	2-1/8"	74	5/8", 7/8", 1-1/8", 1-3/8"
Triangle – 18" x 72-1/2"	M 0047 0605 ***	6/12	18-1/8" x 72-1/2"	2-1/8"	61	5/8", 7/8", 1-1/8", 1-3/8"
Triangle – 20-1/2" x 70-1/2"	M 0047 0706 ***	7/12	20-1/2" x 70-1/2"	2-1/8"	81	5/8", 7/8", 1-1/8", 1-3/8"
Triangle – 21" x 62-1/2"	M 0047 0806 ***	8/12	20-3/4" x 62-1/2"	2-1/8"	69	5/8", 7/8", 1-1/8", 1-3/8"
Triangle – 23"x 62"	M 0047 0907 ***	9/12	23-1/8" x 61-3/4"	2-1/8"	89	5/8", 7/8", 1-1/8", 1-3/8"
Triangle – 23" x 56"	M 0047 1007 ***	10/12	23-3/8" x 56"	2-1/8"	77	5/8", 7/8", 1-1/8", 1-3/8"
Triangle – 26" x 56"	M 0047 1108 ***	11/12	25-3/4" x 56-1/4"	2-1/8"	96	5/8", 7/8", 1-1/8", 1-3/8"
Triangle – 26" x 52"	M 0047 1208 ***	12/12	26" x 52"	2-1/8"	88	5/8", 7/8", 1-1/8", 1-3/8"
Triangle – 17" x 34"	M 0047 1204 ***	12/12	17" x 34-1/8"	2-1/8"	19	5/8", 7/8", 1-1/8", 1-3/8"

Refer to Mid-America price book for complete size offering and part numbers.



How to Figure Net Free Ventilation Area for Rectangle/Square Vents NFVA = (Width - 7.12) x (.70) x (Louvers - 1) Example: 34" (W) x 42" (H) Vent					
34.00 7.12 26.88	Outside width Ring & frame width Width of one louver (air flow opening)				
26.88 <u>x .70</u> 18.82	Height of one air flow opening Area of one air flow opening (in sq. in.)				
16 1 15	Number of louvers Uppermost louver does not provide air flow				
18.82 <u>x 15</u> 282.30	Area of one air flow opening (in sq. in.) Number of air flow openings Net free ventilation area (in sq. in.)				

	H eight in Inches	Number of Louvers	Height in Inches	Number of Louvers
rs	17.8	5	51.6	20
	20	6	53.8	21
	22.3	7	56.1	22
onve	24.6	8	58.3	23
of Lo	26.8	9	60.6	24
oer (29.1	10	62.8	25
Height Based on Number of Louvers	31.3	11	65.1	26
	33.6	12	67.3	27
	35.8	13	69.6	28
	38.1	14	71.8	29
	40.3	15	74.1	30
	42.6	16	76.3	31
	44.8	17	78.6	32
	47.1	18	80.8	33
	49.3	19	83.1	34





Roof Ventilation

Mother nature is tough. That's why our roof ventilation is tougher. The durable copolymer construction makes it uncommonly strong and reliable. Its self-aligning, interlocking ends provide quick alignment and ensure that no weather or insects can enter between venting units.









CapMaster

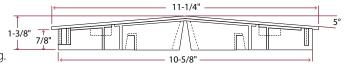
Item # M 00 07 0007 ***
Packaged one per box
Colors: Dark Grey (018), Light Grey (017), Black (002), Brown (010)

- Use for all 3" & 4" vent pipes.
- Adapts to all roof pitches from 3/12 to 12/12.

11" RidgeMaster® Plus

Item # M 00 07 1100 002 40 lineal ft./box (ten 4' pieces)-18 boxes/skid.

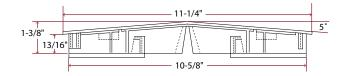
- For roof pitches from 3/12 to 12/12.
 The added pitch shows more shingle profile and less vent opening.
- Easily adapts to a Peak Vent or Flash Vent.
- Internal baffle engineered to keep snow and rain from entering.



11" Hip Master®

Item # M 00 07 1111 002 40 lineal ft./box (ten 4' pieces)–18 boxes/skid.

- For roof pitches from 3/12 to 12/12.
- The triple baffle system's engineered to keep blowing rain and snow from entering.
- Can be joined with RidgeMaster Plus.



HOW TO FIGURE PROPER VENTILATION

- 1 sq. ft. of ventilation for every 300 sq. ft. of attic space with 50% in ridge and 50% in soffit.
- RidgeMaster Plus and Hip Master:
 12.228 sg. in. per linear foot—Net Free Ventilation Area

EXAMPLE: 2,000 SQ. FT. ATTIC

- $40' \times 50' = 2,000 \text{ sq. ft. attic.}$
- 2000 sq. ft./300 sq. ft. = 6.67 sq. ft. (total ventilation req.)
- 6.67 x 144 = 960 sq. in. (conversion to inches)
- 960 sq. in. = 480 sq. in. (ridge) + 480 sq. in. (soffit)
- A 50' ridge with RidgeMaster installed equals approximately 600 sq. in. of ventilation.

^{***} Indicates color numbers.

Color Program

SHUTTERS

16 Colors: 001, 002, 004, 008, 009, 010, 018, 023, 027, 028, 036, 078, 117, 122, 166, 167, and paintable (030)

MOUNT BLOCK / UTILITY VENT

- Available in our full color offering.
- All Mount Blocks and Utility Vents including Standard, Water Management, Insulated.
- FoundationMaster is available in the 24 stock colors plus paintable. Also available in our full color offering with a 3 box minimum.

WINDOW AND DOOR TRIM

Headers, Door Surrounds, and Pilasters

18 colors: 001, 002, 004, 008, 009, 010, 018, 023, 027, 028, 034, 036, 078, 117, 122, 123, 166, 167 and paintable (030).

- Standard and specialty header widths can be combined to reach the 25 piece minimum for any color outside of the stock program.
- Header styles (6" Flat, 6" Dentil, 9" Flat and 9" Dentil) cannot be combined to reach the 25 piece minimum.
- Non-stock colors have a 4 week lead time, are non-cancelable and non-returnable.
- 9" flat panel header in 128" width, specialty widths over 144" and headers with end caps over 73" are only available in White (001), Bright White (117), White (123) and Paintable (030).

DENTIL TRIM

White (001), and Paintable (030). No minimum required on corners or end caps.

GABLE VENT COLOR PROGRAM

24 Colors: 001, 002, 008, 011, 012, 013, 016, 020, 021, 023, 028, 034, 045, 048, 049, 069, 078, 082, 085, 089, 095, 097, 117, 123, and Paintable (030).

Cannot combine different vents or colors to equal the 25 piece minimum.

Specialty Gable Vents are only available in White (001) and Paintable (030).

	Full Color Offering No Minimum	24 Stock Colors + Paintable	25 Piece Minimum Full Color Offering
Round Top			
14" x 22"		•	•
22" x 32"		•	•
Oval			
21" x 27"		•	•
Octagon			
18"	•		
22"	•		
27"		•	•
32"		•	•
Round			
18"	•		
22"	•		
36"		•	•
30" Round w/ Keystones		•	•
28" Round w/o Keystones		•	•
Half Round			
34" x 22"	•		
Rectangle / Square			
12" x 12" Square	•		
12" x 18" Rectangle	•		
18" x 24" Classic Style		•	•
18" x 24" Rectangle	•		
20" x 30" Rectangle		•	•

Stock Vent Colors



Actual colors may vary from printed representations.

Paintable 030

Bordeaux 167



MidAmericaComponents.com Customer Service: 800-521-8486 Fax: 888-459-3647













